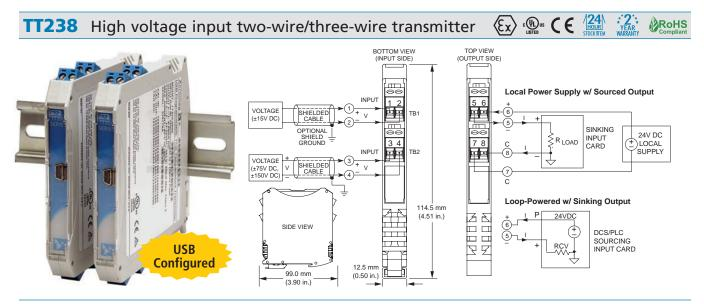
# Transmitters: TT230 Series



Multi-range ±15V, ±75V, or ±150V input ◆ 4-20mA output (sink/source) ◆ 12-32V DC loop/local power

# Description

The TT238 model is a space-saving two-wire transmitter that isolates and converts a high level DC voltage input to a proportional 4-20mA control signal. A single unit supports multiple voltage input ranges for extra flexibility. Power is received from the output loop current or a local DC supply when using a three-wire connection.

High-voltage isolation separates the input from the output circuit. Isolation protects from surges, reduces noise, and eliminates ground loop errors. Setup and calibration are fast and easy with a convenient USB connection to your PC and Acromag's Windows configuration software.

Advanced signal processing capabilities, variable range input, and convenient USB programming make this instrument a very versatile temperature measurement device. These transmitters can withstand harsh industrial environments and operate reliably across a wide temperature range with very low drift. They feature RFI, EMI, ESD, EFT, and surge protection plus low radiated emissions.

Communicatio	n Setup I/O Config/Test Calibration	
	CONFIGURE I/O	
	Input Type: ±5V 🖌	
	Input Filtering: High (1200mS)	
	Status: No Error	
	I/O Scaling	
	6250.000 V = 4mA Out	
	25000.000 V = 20mA Out	
	Send I/O Config	
	TEST I/O	
	Start Polling	
	Click "Start Polling" to poll the input and display its va LED next to the button will flash when polling is active	lue. The
	Click "Stop Polling" to discontinue polling the input.	2.

save the file, and download into units later, at your convenience.

TT230 Series Transmitter Configuration Software is downloadable (FREE) from <u>www.acromag.com</u>. Windows XP, Vista, 7, & 8

The Agility™ Config Tool is downloadable (FREE) at the <u>Google Play Store</u> For Android Devices only

#### **Key Features & Benefits**

- Easy setup and digital calibration via USB with Windows configuration software
- Single unit supports ±15V, ±75V, and ±150V DC input ranges
- Space-saving 12.5mm (0.5 inch) unit with pluggable terminals for convenient wiring
- High accuracy, linearity, stability, and reliability
- User-selectable filtering (low, medium, high)
- Supports sink or source output wiring
- Supports reverse-acting (inverse) output
- 1500V input isolation
- NAMUR-compliant output loop current
- Shock (25g) and vibration (4g) resistant
- Mounts on Type T DIN-rail
- Wide ambient operation (-40 to 80°C)
- CE compliant. UL/cUL Class I Div 2, ATEX / IECEx Zone 2 approvals



Tel 877-214-6267 • sales@acromag.com • www.acromag.com • 30765 Wixom Rd, Wixom, MI 48393 USA

# Transmitters: TT230 Series

# TT238 High voltage input two-wire/three-wire transmitter

# **Performance Specifications**

IMPORTANT: To prevent damage or errors from grounded PCs and surges, Acromag strongly recommends use of their USB-ISOLATOR when configuring a TT230 Series transmitter.

### USB Interface

USB Connector USB Mini-B type socket, 5-pin.

USB Data Rate 12Mbps. USB v1.1 and 2.0 compatible.

USB Transient Protection Transient voltage suppression on power and data lines.

USB Cable Length

5.0 meters maximum.

Driver

Not required. Uses built-in Human Interface Device (HID) USB drivers of the Windows operating system.

#### Input

#### Default Configuration/Calibration

Input: ±150V, medium filtering. Output: 4 to 20mA.

#### Input Ranges and Accuracy

Range	Accuracy
±15V DC	±0.05% of span
±75V DC	±0.05% of span
±150V DC	±0.05% of span

Error includes the effects of repeatability, terminal point conformity, and linearization.

#### Ambient Temperature Effect Better than ±80ppm/°C (±0.008%/°C).

**Zero Scaling Adjust** 0 to 95% of range, typical.

**Full Scale Adjust** 5 to 100% of full scale range, typical.

Input Impedance Greater than 1M ohms. Input Over-Voltage Protection Bipolar Transient Voltage Suppressers (TVS), 220V working typical.

#### Input Resolution

Bipolar input: 1 part in 50000 (±25000) Unipolar input: 1 part in 25000

#### Input Filter

Selectable digital filtering settings (low, medium, high).

#### Input Filter Bandwidth

Normal mode plus digital filtering within the ADC. Bandwidth (-3dB) varies with digital filter setting from 4Hz without filtering to 0.33Hz with high filtering.

Noise Rejection (Common Mode, High Filter) 130dB @ 60Hz, typical with 100 ohm input unbalance.

#### Output

Output Range 4 to 20mA DC.

Output Compliance RLOAD = (VSUPPLY - 11V) / 0.020A.

 $R_{LOAD} = 0$  to 650 ohms @ 24V DC.

Output Response Time (for step input change)

Time to reach 9	98% of final output value (typical)
Low filter	50 milliseconds
Medium filter	150 milliseconds
High filter	1200 milliseconds

### Environmental

Operating temperature -40 to  $80^{\circ}$ C (-40° to  $176^{\circ}$ F)

Storage temperature -40 to 85°C (-40 to 185°F)

Relative humidity 5 to 95% non-condensing

Power Requirement 12-32V DC SELV (Safety Extra Low Voltage), 24mA max.

#### Isolation

1500V AC peak. 250V AC (354V DC) continuous isolation between input and output circuits.

Shock and Vibration Immunity Vibration: 4g, per IEC 60068-2-6 Shock: 25g, per IEC 60068-2-27

Electromagnetic Compatibility (EMC) Compliance

Radiated Emissions: BS EN 61000-6-4, CISPR 16 RFI: BS EN 61000-6-2, IEC 61000-4-3 Conducted RFI: BS EN 61000-6-2, IEC 61000-4-6 ESD: BS EN 61000-6-2, IEC 61000-4-2 EFT: BS EN 61000-6-2, IEC 61000-4-4 Surge Immunity: BS EN 61000-6-2, IEC 61000-4-5

## Approvals

CE compliant. Designed for UL/cUL Class I Division 2 Groups ABCD, ATEX / IECEx Zone 2.

#### Physical

#### General

General-purpose enclosure designed for mounting on 35mm "T-type" DIN rail.

#### Case Material

Self-extinguishing polyamide, UL94 V-0 rated, color light gray. General-purpose NEMA Type 1 enclosure.

#### I/O Connectors

Removable plug-in terminal blocks rated for 12A/250V; AWG #26-12, stranded or solid copper wire.

#### Dimensions 12.5 x 114.5 x 99.0 mm (0.5 x 4.51 x 3.90 inches).

Shipping Weight

0.22 kg (0.5 pounds) packed.

# **Ordering Information**

#### Models

TT238-0600 Two-wire transmitter, high voltage input.

#### Services

#### TT230-Config/Cal

Factory custom configuration/calibration service. Specify input type, input/output zero and full-scale values, filtering, and sensor fault settings on order.

### Software

TTC-SIP (recommend one kit per customer) Software Interface Package for Acromag TT Series transmitters. Includes configuration software CD-ROM (5040-944), isolator (USB-ISOLATOR) and two USB cables (4001-112, 4001-113).

#### Accessories

See www.acromag.com for more information.

#### USB-Isolator

USB-to-USB isolator, includes USB cable (4001-112)





Tel 877-214-6267 sales@acromag.com www.acromag.com 30765 Wixom Rd, Wixom, MI 48393 USA

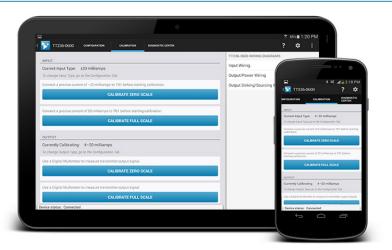
# Transmitters: TT Series

# Acromag Agility<sup>™</sup> Config Tool Mobile Application

The Agility<sup>™</sup> Config Tool is a mobile application that allows easy setup and configuration of Acromag TT Series transmitters via a tethered mobile device.

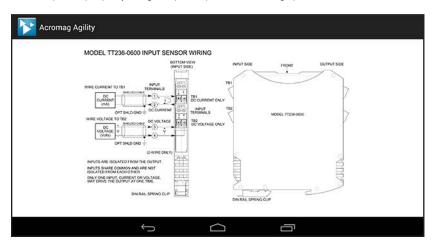
This free app is available for Android devices at the Google Play store at <u>Acromag Agility™ Config Tool</u>.

Demo the software, no need for a module. To enter demo mode simply tap the icon in the upper left corner 8 times.



INPUT OPTIONS			TT234-0600 WIRING DIA		
Input Type:	Thermistor (Use Table)	•		Potentiomenter Input Wiring	
			Rheostat/Thermistor I	nput Wiring	
Input Filtering:	Medium	•	Output/Power Wiring	Output/Power Wiring	
OUTPUT OPTIONS			_ Output Sinking/Sourci	ng Wiring	
Break Direction:	Under-Range	•			
TEMPERATURE UNITS			-		
Unit:	Celsius	•			
I/O SCALING					
-40.00 °C = 4mA Out					
evice status: Connected					

With a couple of taps, quickly configure input, output, unit and scaling options.



Quick and easy access to the wiring diagram, even offline without internet access.

# **Key Features & Benefits**

- Connects to Acromag TT Series transmitters (except models TT231)
- Requires the use of USB OTG Cable (Acromag part #: 5028-565) and USB A to Mini B Cable (Acromag part #: 4001-113)
- Configures and calibrates TT Series products via phone or tablet running Android 4.3 ICS (Ice Cream Sandwich) or later.
- View wiring diagrams, even without an internet connection
- Perform quick and easy field diagnostics and troubleshooting
- Ideal for field technicians



Tel 877-214-6267 sales@acromag.com www.acromag.com 30765 Wixom Rd, Wixom, MI 48393 USA