


CONNECT AND PROTECT

Outdoor



Cabinets - Outdoor

OVERVIEW









The dual wall concept provides a natural airflow between the outer and inner wall, substantially reducing the requirement for additional heat removal.

Aleaan

Optimal protection from vandalism thanks to a fixing accessible only from within. Easily exchangeable exterior cladding components.

41602001



The gasketing material can be selected to suit the requirements (IP protection, EMC shielding) and may be exchanged subsequently.

- External dimensions in accordance with IEC 619691/2, IEC 6091721
- Internal dimensions in accordance with ETS 300119, part 2
- Type of protection IP 55 in accordance with IEC 60529
- Protective GND/earthing connections in accordance with DIN EN 50178 / VDE 0160
- Vibration in accordance with IEC 619693 class 2

Cabinets - Outdoor

OVERVIEW



Overview 1.316 Outdoor cabinet for the most challenging operating conditions · High stability up to earthquake resistance Weight-saving aluminium construction Assembly possibilities with 19", ETSI or other accessories Tested thermal concepts available IP 55 and security against vandalism **COMLINE: single wall** COMLINE ECL - single access 1.329 Weight-saving aluminium construction. Single wall cabinet FTTX - single ready for wall, pole or ground installation. Optimal for diverse applications and dual access ... 1.329 in industry, transportation and communication. Versions • ECL - single access (front door) • FTTX - single access (front door) and dual access (front and rear door) 41612054 **Outdoor Unibody** Unibody 1.322 Unibody Unibody VENT . . . 1.323 Unibody HEX 1.324 Cost-effective inner case with removable outer cladding. Wall mounting kit 1.325 This version has advantages especially for small cabinets. If accessed through the front door, it meets the installation requirements. Versions · With natural convection • With fan · With heat exchanger 41603054 **Outdoor Modular** Modular VENT . . . 1.326 Modular Modular HEX 1.328 Aluminium profile frame with removable, double-walled cladding. This version has advantages especially for large cabinets and if access from all sides is needed. Versions • With fan · With heat exchanger Accessories 41603051 Metric panel/slide mounts 1.329

ServicePLUS

- e. g. individual configurations also with air conditioners
- e. g. custom solutions (electrical, thermal, backup power supplies, special sizes)

nVent.com/SCHROFF | 1.317

19" panel/slide

mounts 1.329

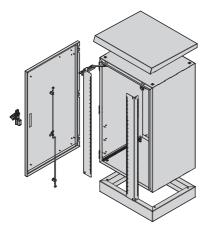
Cabinets – Outdoor - COMLINE



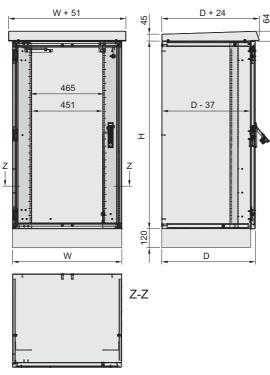
OUTDOOR COMLINE ECL



Drawing shows version with with plinth



Drawing shows version with plinth



Drawing shows version with plinth Door opening height = H - 75 mm; door opening width = W - 75 mm

- Single wall, lightweight aluminium cabinet
- Heat dissipation through natural convection
- IP 55

41612001

- 2 versions
 - With plinth
 - Without plinth

DELIVERY COMPRISES

Item	Qty	Description
1	1	Body, single wall, Al, 2.5 mm, RAL 7035
2	1	Front door, Al, 2.5 mm, RAL 7035, 3-point locking, lever handle with DIN profile half cylinder, door opening angle 135°, door retainer at 110°, door hinged on left hand side; electrical door switch
3	1	Solar shield top cover, Al, 2 mm, RAL 7035
4	1	Plinth, Al, 3 mm, height 120 mm (only for version with plinth)
5	2	19"/23" panel/slide mounts, St, galvanised, 2.5 mm
6	1	GND/earthing kit, assembled

ORDER INFORMATION

Height H	Height H	Width W	Depth D	With plinth	Without plinth
U	mm	mm	mm	Part no.	Part no.
12	600	600	500	12349-001	12349-009
18	900	600	500	12349-002	12349-010
18	900	700	600	12349-003	12349-011
25	1200	700	600	12349-004	12349-012

Height dimensions without plinth (120 mm)

NOTE


41612052

• 19"/23" panel/slide mount kit see page 1.319

Cabinets – Outdoor - COMLINE



19"/23" PANEL/SLIDE MOUNT KIT FOR COMLINE ECL



- For fitting to depth member (25 mm grid)
- · For recessed installation of 19"/23" components
- Slide rails can be fitted
- Load-carrying capacity 400 kg

DELIVERY COMPRISES

ltem	Qty	Description
1	2	19"/23" panel/slide mount, St, galvanised, 2.5 mm
2	1	Assembly kit

ORDER INFORMATION

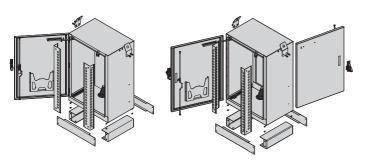
For cabinet	t height	For cabinet width	Part no.
U	mm	mm	
12	600	600	22349-024
18	900	600	22349-025
18	900	700	22349-026
25	1200	700	22349-027

Cabinets - Outdoor - COMLINE



OUTDOOR COMLINE FTTX

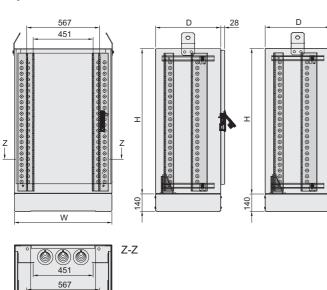




Single access

Dual access

41612053



Dual access Height of door opening = H - 270 mm; width of door opening = W - 100 mm

41612055 41612056 Single access

- · Single wall, lightweight aluminium cabinet
- Insulated cabinet
- IP 55

41612003

41612054

28

- · 2 versions with plinth
 - Single access (front door) Dual access (front and rear door)
 - •

DELIVERY COMPRISES

Item	Qty	Description
1	1	Body, Al, 2.5 mm, RAL 7035, single wall side panels, insulation thickness 12 mm, non inflammable; 3 cable entry boots are mounted in base for various sizes of cables, 2 removeable lifting brackets
2	1/2	Door, Al, 2.5 mm, RAL 7035, 3-point locking, lever handle with DIN profile half cylinder (1242E), door opening angle 135°, door retainer at 110°, door hinged on left hand side; electrical door switch
3	1	Plinth, Al, 3 mm, height 140 mm
4	2	19"/23" panel/slide mounts, galvanised St, 2.5 mm
5	1	Document pocket, thermoplastic (part no. <u>ADP2</u>)
б	1	GND/earthing kit, assembled

ORDER INFORMATION

Height H U	Height H mm	Width W mm	Depth D mm	Dual access Part no.	Single access Part no.			
12	600	800	500	12349-007	12349-005			
25	1200	800	600	12349-008	12349-006			
Dimensions without plinth (140 mm)								

Dimensions without plinth (140 mm)

NOTE

- 19"/23" panel/slide mount kit see page 1.321
- Cable entry see page 1.321
- Spool for fibre optic cables see page 1.321

Cabinets – Outdoor - COMLINE

19"/23" PANEL/SLIDE MOUNT KIT FOR COMLINE FTTX





- For fitting to depth member (25 mm grid)
- · For recessed installation of 19"/23" components
- Slide rails can be fitted
- Load-carrying capacity 400 kg

DELIVERY COMPRISES

ltem	Qty	Description
1	2	19"/23" panel/slide mount, St, galvanised, 2.5 mm
2	1	Assembly kit

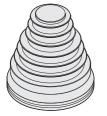
ORDER INFORMATION

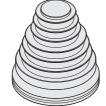
For cabinet height	For cabinet height	Usable height	Part no.
U	mm	U	
12	600	10	22349-032
25	1200	23	22349-033

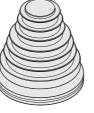
41612058

41612059

CABLE ENTRY







· For cable ducting through the base of the cabinet

DELIVERY COMPRISES

Item	Qty	Description
1	3	Cable entry, for cable diameter 30 72 mm, EPDM, RAL 7035

ORDER INFORMATION

Cable entry

22349-034

SPOOL FOR FIBRE OPTIC CABLES



DELIVERY COMPRISES

Item	Qty	Description
1	4	Spool for fibre optic cables, molded from black plastic
2	4	Screws, M5

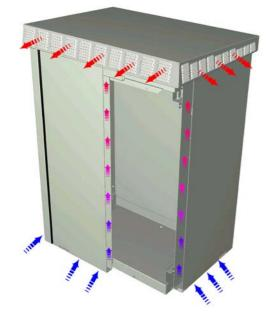
ORDER INFORMATION

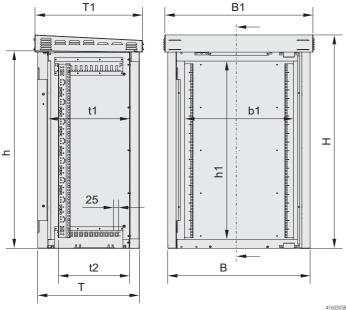
Description	Part no.
Spool for fibre optic cables	TOPTKSPL

Cabinets - Outdoor - Unibody



UNIBODY





H *)	Н	В							B ₁	T ₁
mm		mm	mm	mm	mm	mm	mm	mm	mm	mm
930	16	700	500	838	536	400	350	736	730	530
1100	20	700	500	1013	536	400	350	911	730	530

t₂ = max. 19" assembly dimension *) height without base/plinth (base/plinth height 100 mm)

- One-piece inner case with removable outer cladding
- Heat dissipation through natural convection, max. 6 W/K
- IP 55
- Double-walled, Al

DELIVERY COMPRISES (assembled)

Item	Qty	Description
1	1	Internal case, Al
2	2	Side panel, Al, RAL 7035
3	1	Front door, Al, RAL 7035, 3-point locking, lever handle with DIN profile half cylinder, door opening angle 135°, door retainer at 120°, door hinged on left hand side
4	1	Rear panel, Al, RAL 7035
5	1	Top cover, Al, RAL 7035
6	1	Plinth with removable covers (front and sides), height 100 mm
7	1	Base plate with cable connection plate, Al
8	4	Depth member for 19" metric panel/slide mounts
9	1	GND/earthing kit, assembled

ORDER INFORMATION

Height	Height	Width	Depth	q _W	Part no.
U	mm	mm	mm	W/K	
16	930	700	500	5	11249-003
20	1100	700	500	6	11249-005
Wall mounting kit 1 kit21249-017					

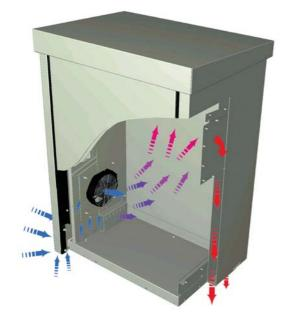
 q_W = specific heat dissipation capacity

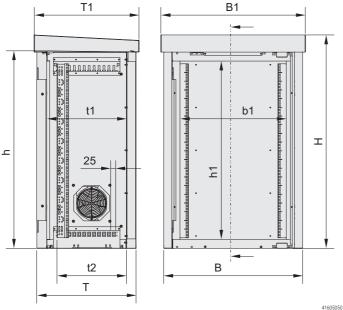
- Please order wall mounting material separately, see page 1.325 •
- Please order panel/slide mounts separately, see page 1.329 ٠

Cabinets - Outdoor - Unibody



UNIBODY VENT





H *)		В							B ₁	T ₁
mm		mm	mm	mm	mm	mm	mm	mm	mm	mm
930	16	700	500	838	536	400	350	736	730	530
1100	20	700	500	1013	536	400	350	911	730	530
1330	25	700	500	1238	536	400	350	1136	730	530

t₂ = max. 19" assembly dimension *) height without base/plinth (base/plinth height 100 mm)

Calculation example at 35 W/K:

(Values as per ETS 300019-1-4 Class 4.1) Internal temperature 50° C - external temperature 40° C = 10 K. Up to 350 W of dissipation loss can thus be installed. (35 W/K x 10 K).

- · One-piece inner case with removable outer cladding
- Forced heat dissipation via fan assembled in side panel, max. 35 W/K
- IP 55

41603055

· Double-walled, Al

DELIVERY COMPRISES (assembled)

Item	Qty	Description
1	1	Internal case, Al
2	2	Side panel, Al, RAL 7035
3	1	Front door, AI, RAL 7035, 3-point locking, lever handle with DIN profile half cylinder, door opening angle 135°, door retainer at 120°, door hinged on left hand side
4	1	Rear panel, Al, RAL 7035
5	1	Top cover, Al, RAL 7035
6	1	Plinth with removable covers (front and sides), height 100 mm
7	1	Base plate with cable connection plate, Al
8	4	Depth member for 19" metrical panel/slide mounts
9	1	GND/earthing kit, assembled
10	1	Axial fan (side mounted), airflow volume: 360 m ³ /h, 230 V _{AC} , 50 Hz, noise level less than 53 dB(A), max. pressure: 176 Pa, power consumption: 35 W, mains supply to screw terminal block
11	1	Filter mat
12	1	Thermostat, complete with cable

ORDER INFORMATION

Height	Height	Width	Depth	q _W	Part no.
U	mm	mm	mm	W/K	
16	930	700	500	35	11249-007
20	1100	700	500	35	11249-009
25	1330	700	500	35	11249-012
Replacement fan 230 V _{AC} 1 piece 21149-185					
Air filter for fan 10 pieces 21149-184					
Wall mounting kit 1 kit 21249-017					

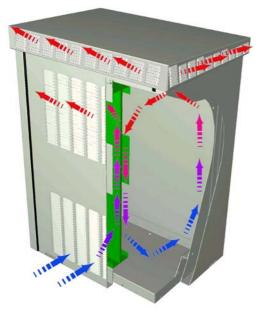
q_W = specific heat dissipation capacity

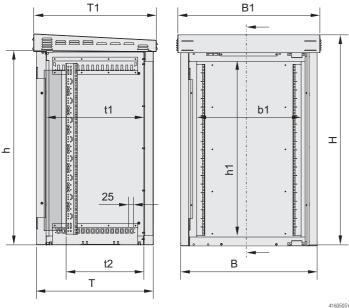
- Please order wall mounting material separately, see page 1.325
- Please order panel/slide mounts separately, see page 1.329 •

Cabinets - Outdoor - Unibody



UNIBODY HEX





H *)	Н	В							B ₁	T ₁
mm		mm	mm	mm	mm	mm	mm	mm	mm	mm
1330	25	700	600	1238	536	500	400	1136	730	630

t₂ = max. 19" assembly dimension *) height without base/plinth (base/plinth height 100 mm)

ulation example at 70 W/K

(Values as per ETS 300019-1-4 Class 4.1) Internal temperature 50° C - external temperature 40° C = 10 K. Up to 700 W of dissipation loss can thus be installed. (70 W/K x 10 K)

- One-piece inner case with removable outer cladding
- Forced heat dissipation via integrated heat exchanger in the door, max. • 70 W/K
- IP 55

4160305

• Double-walled, Al

DELIVERY COMPRISES (assembled)

Item	Qty	Description
1	1	Internal case, Al
2	2	Side panel, Al, RAL 7035
3	1	Front door, Al, RAL 7035, 3-point locking, lever handle with DIN profile half cylinder, door opening angle 135°, door retainer at 120°, door hinged on left hand side
4	1	Rear panel, Al, RAL 7035
5	1	Top cover, Al, RAL 7035
6	1	Plinth with removable covers (front and sides), height 100 mm
7	1	Base plate with cable connection plate
8	4	Depth member for 19" metric panel/slide mounts
9	1	GND/earthing kit, assembled
10	1	Heat exchanger 48 $V_{\rm DC}$ (electronically regulated with alarm outputs), incl. temperature sensor, heater and DC connecting cable with IEC plug, 3 m

ORDER INFORMATION

Height	Height	Width	Depth	q _W	Part no.
U	mm	mm	mm	W/K	
25	1330	700	600	70	11249-016
Wall mour	nting kit 1 kit				21249-017

q_W = specific heat dissipation capacity, average values

Technical data heat exchanger

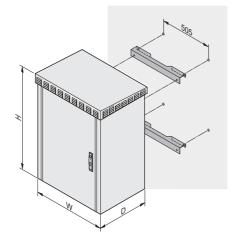
	WT 70
Dimensions (height x width x depth)	1010 x 465 x 150 mm
Heater (input voltage/capacity)	230 V _{AC} /1000 W
Specific heat dissipation capacity	70 W/K
Fan	2 pieces
Input voltage	48 V _{DC}
Airflow volume external circuit	510 m ³ /h
Airflow volume internal circuit	600 m ³ /h
Temperature range	-40 50 °C
Type of protection	IP 55
Weight	21 kg

- Please order wall mounting material separately, see page 1.325 •
- Please order panel/slide mounts separately, see page 1.329
- Equipment cable for heater in heat exchanger $(230V_{AC},$ IEC connector), see page 3.38



Cabinets – Outdoor - Unibody

WALL MOUNTING FOR UNIBODY



- Suitable for all Unibody standard dimensions
- Cut-out for cable ducting from the top

DELIVERY COMPRISES

ltem	Qty	Description
1	2	Bracket
2	1	Assembly kit

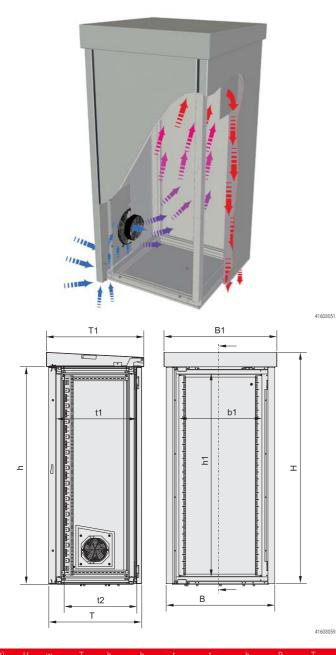
ORDER INFORMATION

Description	Part no.
Wall mounting kit	21249-017

Cabinets – Outdoor - Modular



MODULAR VENT (FANS)



• Aluminium profile frame with removable, double-walled cladding

- Forced heat dissipation via fans assembled in the side panel, max. 35 $\ensuremath{\text{W/K}}$
- IP 55
- Double-walled, Al
- Single door (for 700 mm width), double door (for 1300 mm width)

DELIVERY COMPRISES (assembled)

Item	Qty	Description
1	1	Frame, screwed, Al
2	2	Double skin side panel, Al, inner untreated, outer external RAL 7035
3	1	Front door at 700 mm width, double door at 1300 mm width, Al, RAL 7035, 3-point locking, lever handle with DIN half profile cylinder, door opening angle 135°, door retainer at 120°, door hinged on left hand side
4	1	Double skin rear panel, Al, inner untreated, outer external RAL 7035
5	1	External top, Al, RAL 7035
6	1	Base/plinth with removable cover, height 100 mm
7	1	Base plate with cable connection plate, Al
8	4	Depth member for 19" metric panel/slide mounts
9	1	Earthing kit, assembled
10	1	Axial fan (assembled laterally), airflow volume: $360 \text{ m}^3/\text{H}$, $230 \text{ V}_{\text{AC}}$ 50 Hz, noise level less than 53 dB(A), max. pressure 176 Pa, power consumption 35 W, mains/line connector with screw terminal block
11	1	Filter mat
12	1	Thermostat, complete with cable

ORDER INFORMATION

Höh	ie	Breite	Tiefe	q _W	Beschrei- bung	Sockel- höhe	Anwen- dung	Bestell-Nr.
HE	mm	mm	mm	W/K		mm		
25	1330	1300	600	35	Doppeltür	100	Bahn	10149-305
29	1510	700	600	35	Einzeltür	100	Bahn	10149-306
29	1510	1300	600	35	Doppeltür	100	Bahn	10149-308
Zub	ehör							
Ersa	Ersatzventilator 230 V _{AC} 1 Stück 21149-185							
Luft	filter fi	ir Ventil	ator 10) Stück				21149-184

 q_W = specific heat dissipation capacity

NOTE

• Please order panel/slide mounts separately, see page 1.329

н ^)	н	W		n	D ₁	ι ₁	¹ 2	n ₁	в	
mm		mm	mm	mm	mm	mm	mm	mm	mm	mm
1330	25	1300	600	1233	1136	500	450	1136	1330	630
1510	29	700	600	1408	536	500	450	1311	730	630
1510	29	1300	600	1408	1136	500	450	1311	1330	630

t₂ = max. 19" assembly dimension

*) height without base/plinth (base/plinth height 100 mm)

Calculation example at 35 W/K:


(Values as per ETS 300019-1-4 Class 4.1) Internal temperature 50° C - external temperature 40° C = 10 K. Up to 350 W of dissipation loss can thus be installed. (35 W/K x 10 K).

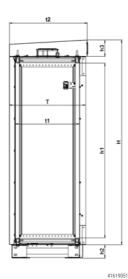
Cabinets - Outdoor - Modular



MODULAR VENT (FANS/AIR CONDITIONER)







Part no.	H *)	Н	В	Т	b ₁	t ₁	t ₂	h ₁	h ₂	h ₃
	mm		mm	mm	mm	mm	mm	mm	mm	mm
10149-337	1530	29	1300	600	1136	503	615	1305	100	124
10149-334	1530	29	700	700	536	603	715	1305	200	124
10149-336	1530	29	1300	600	1136	503	615	1305	200	124

t₂ = max. 19" assembly dimension *) height without base/plinth (base/plinth height h₂)

- · Aluminium profile frame with removable, double-walled cladding
- · Forced heat dissipation via fans/ Airconditioner
- IP 55 or NEMA 12~
- Double-walled,, Al inside, St outside
- Single door (for 700 mm width), double door (for 1300 mm width)

DELIVERY INCLUDES (assembled)

ltem	Qty	Description
1	1	Frame, screwed, Al
2	2	Double skin side panel, Al raw inside, St RAL 7035 outside (10149-336 in RC2)
3	1	Duble skin front door, AI raw inside, St RAL 7035 outside; 3-point locking, lever handle with DIN half profile cylinder, door opening angle 135°, door retainer at 120°; one door leave, hinged on left hand side, 700 mm width; double door, 2 equal width door leaves, hinged on left and right hand side, 1300 mm width
4	1	Double skin rear panel, Al raw inside, St RAL 7035 outside
5	1	Double skin top, (10149-334, 10149-334) Al raw inside, St RAL 7035 outside, including lifting eyes; (10149-336) Al raw inside, stainless steel outside, RAL 7035, including lifting eyes
б	1	Base/plinth with removable cover, St RAL 7035, with removable panels, for height see ordering information, bottom panel Al inside raw; (10149-337) with socket cover (2 x 21149-299)
7	4	Depth member for 19" metric panel/slide mounts, St surface AlZn
8	1	19" frame, St (10149-337); St surface AlZn (10149-334, 10149-336)
9	1	Earthing kit, assembled
10	1	Axial fan (2 pieces) in 10149-334, 10149-337, 360 m ³ / h free- blowing per fan, 53 dB (A), max. power consumption 35 W, terminal block connection, thermostat; 24 V _{DC} (10149-337); 48 V _{DC} (10149-334); installed at the top; filter mats M5 in the door; Air conditioner (T290426G150) in (10149-336), St RAL 7035, 1172 W, 230 VAC, 67 db (A), thermostat, heater 1000 W, mains connection Nema 6-15P
11	1	Laptop carrier (21149-250), mounted on the inside of the door at (10149-337)
12	1	Document bag (ADP2), mounted on the inside of the door at (10149-337)
13	1	Battery Cover (21149-247) and lock (21149-276), mounting on the
		floor at (10149-337)

ORDER INFORMATION

Hei	ight	Width	Depth	q _W	Description	Base/plinth height	Application	Part no.
U	mm	mm	mm	W/K		mm		
29	1530	1300	600	160	Double door	100	Railway	10149-337
29	1530	1300	600	55	Double door	200	Telecom	10149-336
29	1530	700	600	98	Single door	200	Telecom	10149-334

 q_W = specific heat dissipation capacityaccording to ETSI EN 300 019-1-4. Height information without base/plinth

NOTE

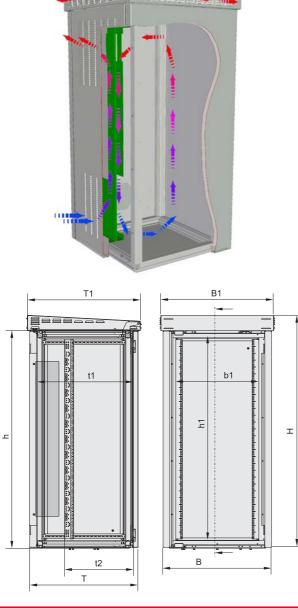
· Further base/plinth heights and accessories on request

1.329

Cabinets - Outdoor - Modular



MODULAR HEX



H *)	Н	В							B ₁	T ₁
mm		mm	mm	mm	mm	mm	mm	mm	mm	mm
1330	25	1300	600	1233	1136	500	350	1136	1330	630
1510	29	700	700	1408	536	600	450	1311	730	730
1510	29	1300	600	1408	1136	500	350	1311	1330	630

t₂ = max. 19" assembly dimension *) height without base/plinth (base/plinth height 100 mm)

Calculation example at 70 W/K:

(Values as per ETS 300019-1-4 Class 4.1) Internal temperature 50° C - external temperature 40° C = 10 K. Up to 700 W of dissipation loss can thus be installed. (70 W/K x 10 K)

- Aluminium profile frame with removable, double-walled cladding
- Forced heat dissipation via integrated heat exchanger in the door, • max. 70 W/K
- IP 55

41603052

- Double-walled, Al
- Single door (for 700 mm width), double door (for 1300 mm width)

DELIVERY COMPRISES (assembled)

Item	Qty	Description
1	1	Frame, screwed, Al
2	2	Double skin side panel, Al, inner untreated, outer external RAL 7035
3	1	Front door at 700 mm width, double door at 1300 mm width, Al, RAL 7035, 3-point locking, lever handle with DIN half profile cylinder, door opening angle 135°, door retainer at 120°, door hinged on left hand side
4	1	Double skin rear panel, Al, inner untreated, outer external RAL 7035
5	1	External top cover, Al, RAL 7035
6	1	Base/plinth with removable cover, height 100 mm
7	1	Base plate with cable connection plate, Al
8	4	Depth member for 19" metric panel/slide mounts
9	1	Earthing kit, assembled
10	1	Heat exchanger 48 V _{DC} (electronic control with alarm outputs), incl. temperature sensor and heater, DC connecting cable with IEC connector, 3 m

ORDER INFORMATION

Height U	Height mm	Width mm	Depth mm	q _W W/K	Part no.
25	1330	1300	600	70	10149-313
29	1510	700	700	70	10149-315
29	1510	1300	600	70	10149-316

q_W = specific heat dissipation capacity, average values

Technical dataheat exchanger

	WT 70
Dimensions (height x width x depth)	1010 x 465 x 150 mm
Heater (input voltage/capacity)	230 V _{AC} /1000 W
Specific heat dissipation capacity	70 W/K
Fans	2 pieces
Input voltage	48 V _{DC}
Airflow volume external loop	510 m ³ /h
Airflow volume inner loop	600 m ³ /h
Temperature range	-40 50 °C
Type of protection	IP 55
Weight	21 kg

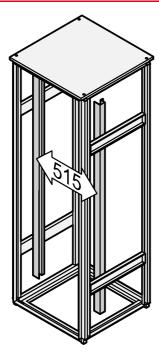
NOTE

- Please order panel/slide mounts separately, see page 1.329 •
- Equipment cable for heater in heat exchanger $(230V_{AC},$ IEC connector), see page 3.38



Cabinets – Outdoor - Accessories

METRIC PANEL/SLIDE MOUNTS



- For fixing metric chassis, subracks, distributor and filler panels to IEC 60917-2-1
- Modular version fixes direct to the frame or to the depth members; Unibody fixes to the depth members

DELIVERY COMPRISES

Item	Qty	Description
1	2	Metric panel/slide mounts, bolt-on dimension 515 mm, St, 2 mm, AlZn
2	1	Assembly kit, incl. GND/earthing

ORDER INFORMATION

For cabinet height	Usable height	Length	AlZn
mm	SU	mm	Part no.
Partial-height mounting	16	400	24127-547
Partial-height mounting	21	525	24127-682
930	28	700	24127-686
1100	35	875	24127-689
1330	44	1100	24127-694
1510	51	1275	24127-697

NOTE

41001548

- Depth members and slide rails for partial-height mounting available on request
- For mounting of 19" chassis, subracks, distribution and filler panels in accordance with IEC 60297-3-100 (DIN 41 494, part 1)
- Assembled directly on the frame or on the depth member for the Modular, for Unibody assembly on depth member

DELIVERY COMPRISES

Item	Qty	Description
1	2	19" panel/slide mount, St, 2 mm, RAL 7035/Al-Zn
2	1	Assembly kit, incl. GND/earthing

ORDER INFORMATION

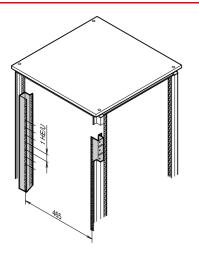
	For cabinet height mm	Usable height U	Length mm	Part no.
	Partial-height mounting	9	400	24127-370
45434	Partial-height mounting	12	533	24127-484
	930	16	711	24127-485
	1100	20	889	24127-487
	1330	25	1111	24127-489
	1510	29	1289	24127-491

NOTE

PLA45

· Depth member for partial-height mounting available on request

19" PANEL/SLIDE MOUNTS



Cabinets - Outdoor ServicePLUS





MOBILE TELEPHONY BASE STATION

- · Mobile telephony base station with energy supply in one cabinet
- · BTS connection via special cable routing in top element
- Based on the "modular" concept, the cabinet can be upgraded with various pre-defined "kits"
- Cooling either via fresh-air inlet (air filtered fan) or, in other cabinet variants, using an air conditioner



MOBILE TELEPHONY POWER SUPPLY

- · Cabinet for power supply to mobile telephony base stations
- Based on the "modular" cabinet concept with a special top panel design for cabling; can accept both 19" and 21" wide devices
- · Heat exchanger in the front door
- AC/DC power distribution installed laterally beside 19" plane



WIMAX

- Base station for Wimax applications
- · "Unibody" concept with special base for easy assembly at installation site
- Fresh air inlet via air inlet filter
- Additional components such as cabinet heater and door contact switch factory preinstalled



Cabinets - Outdoor ServicePLUS



VDSL FIXED NETWORK

- VDSL distribution cabinet
- · Case based on a "modular" frame and double-walled outer cladding
- Cooling via controlled fans in case top panel. Airflow is only between the double walls; the device area remains sealed
- · Separate stainless steel base with space for batteries and cable ducting



BATTERY CABINET

- · Cabinet to power mobile telephony stations
- Based on the "modular" cabinet concept with the option of accommodating both 19" and 21" wide devices
- Direct cooling via fresh air introduced into the interior via an air filtered fan
- Fitting and connection of additional components e.g. smoke detector, door contact switch etc



TRIPLE PLAY

- Distribution cabinet for fibre-optic cables (FTTN/FTTH)
- · Ex works with power supply, backup batteries and safety devices
- Design outdoor "Modular"
- Combined cooling with air conditioner and additional internal air circulation

Cabinets - Outdoor ServicePLUS





METEOROLOGY

41603016

- Compact, robust case for recording measured data in thunderstorms and strong winds
- Outdoor "Unibody" for mast mounting
- Climate control based on an additional fan in the gap between the dual walls
- A controllable heater can be added for use in freezing conditions



VOLTAGE MONITORING (RAILWAY)

- Voltage monitoring on overhead cables
- · Construction based on "unibody" concept, for wall or mast mounting
- Energy-saving, noiseless cooling by convection between the double walls



MEASUREMENT TECHNOLOGY ON THE RAILS

- Safety measurement device to detect the wheel temperature of passing trains
- Positioned very close to the tracks, thus requires robust vibration-proof design to IEC 61963
- Construction based on "modular" concept; the devices are mounted on a swing frame
- Heat dissipation via side-mounted air conditioner

Cabinets – Outdoor ServicePLUS



North America

Warwick, RI, USA Tel +1.800.525.4682 San Diego, CA, USA Tel +1.800.854.7086

Europe, Middle East & India

Straubenhardt, Germany Tel +49 7082 794 0 **Betschdorf, France** Tel +33 3 88 90 64 90 Warsaw, Poland Tel +48 22 209 98 35 Hemel Hempstead, **Great Britain** Tel +44 1442 24 04 71 Lainate, Italy Tel +39 02 932 714 1 **Dubai, United Arab Emirates** Tel +971 4 37 81 700 Bangalore, India Tel +91 80 67152000 Istanbul, Turkey Tel +90 216 250 7374

Asia Pacific

Shanghai, China Tel +86 21 2412 6943 Singapore Tel +65 6768 5800 Shin-Yokohama, Japan Tel +81 45 476 0271

Our powerful portfolio of brands: CADDY ERICO HOFFMAN RAYCHEM SCHROFF TRACER



nVent.com/SCHROFF

©2018 nVent. All nVent marks and logos are owned or licensed by nVent Services GmbH or its affiliates. All other trademarks are the property of their respective owners nVent reserves the right to change specifications without notice.