# ORing

## NDR-120 Series



#### 120Watts single output industrial DIN-Rail power supply

#### Features:

- Universal AC input/Full range
- Protections: Short circuit / Overload / Over voltage / Over temperature
- Cooling by free air convection
- Can be installed on DIN rail TS-35/7.5 or 15
- UL 508(industrial control equipment) approved
- EN61000-6-2(EN50082-2) industrial immunity level
- 100% full load burn-in test
- 3 years warranty



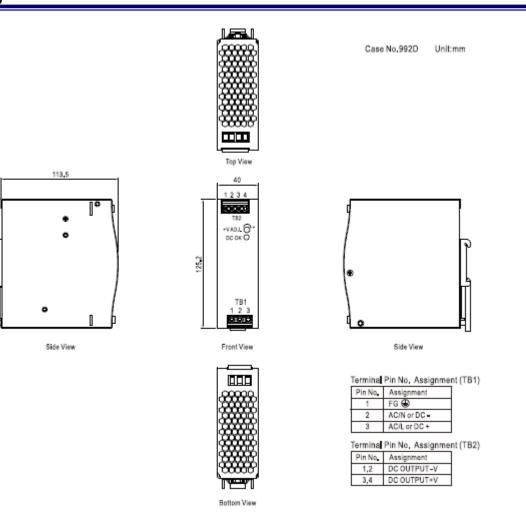


Model		NDR-120-12	NDR-120-24	NDR-120-48
Output	DC Voltage	12V	24V	48V
	Rated Current	10A	5A	2.5A
	Current Range	0 ~ 10A	0 ~ 5A	0 ~ 2.5A
	Rated Power	120 watts	120 Watts	120 Watts
	Ripple & Noise (max.) *Note.2*	100mVp-p	120mVp-p	150mVp-p
	Voltage ADJ. Range	12 ~ 14V	24 ~ 28V	48 ~ 55V
	Voltage Tolerance *Note.3*	±2.0%	±1.0%	±1.0%
	Line Regulation	±0.5%	±0.5%	±0.5%
	Load Regulation	±1.0%	±1.0%	±1.0%
	Setup, Rise Time	1200ms, 60ms/230VAC	2500ms, 60ms/115VAC at full	load
	Hold Up Time (Typ.)		5VAC at full load	
	Voltage Range	<b>90 ~ 264VAC</b> 127 ~ 370VDC	C [DC input operation possible by	connecting AC/L(+), AC/N(-)]
	Frequency Range	47 ~ 63Hz		
Input	Efficiency (Typ.)	85.5%	88%	89%
	AC Current (Typ.)	2.25A/115VAC 1.3A/230VAC		
	Inrush Current (Typ.)	20A/115VAC 35A/230VAC		
	Leakage Current	<1mA/240VAC		
	Overload	105 ~ 130% rated output power		
		Protection type: Constant current limiting, recovers automatically after fault condition is		
		removed		
Protection	Over Voltage	14 ~ 17V	29 ~ 33V	56 ~ 65V
		Protection type: Shut down o/p voltage, re-power on to recover		
	Over Temperature	Protection type: Shut down o/p voltage, re-power on to recover		
Environment	Working Temp.	-20 ~ +70 $^\circ$ (Refer to Derating curve)		
	Working Humidity	20 ~ 95% RH (non-condensing)		
	Storage Temp., Humidity	-40 ~ 85℃, 10 ~ 95%RH		
	Temp. Coefficient	±0.03%/℃ (0 ~50℃)		
		Component 10 ~ 500Hz, 2G 10min./1 cycle, 60min. each along X, Y, Z axes; Mounting: Compliance to IEC60068-2-6		
	Vibration			
Safety & EMC *Note4*	Safety Standards	UL508, TUV EN62368-1, EAC TP TC 004 approved;(meet EN 60204-1)		
	Withstand Voltage	I/P-O/P : 3KVAC I/P-FG : 2KVAC O/P-FG : 0.5KVAC		
	Isolation Resistance	I/P-O/P, IP-FG, O/P-FG : 100M Ohms/500VDC/25°C/70% RH		
	EMC EMISSION	Compliance to EN55032 (CISPR22), EN61204-3 Class B, EN61000-3-2, EN61000-3-3, EAC TP TC 020		

	EMS Immunity	Compliance to EN61000-4-2, EN61000-4-3, EN61000-4-4, EN61000-4-5, EN61000-4-6, EN61000-4-8, EN61000-4-11, EN55024, EN61000-6-2 (EN50082-2), EN61204-3, heavy industry level, criteria A, EAC TP TC 020	
Others	МТВЕ	456.3K hrs min. MIL-HDBK-217F (25℃)	
	Dimension	40 x 125.2 x 113.5mm (W x H x D)	
	Packing	0.6Kg; 20pcs/13Kg/1.16CUFT	
Note	<ol> <li>All parameters NOT specially mentioned are measured at 230VAC input, rated load and 25℃ of ambient temperature.</li> <li>Ripple &amp; noise are measured at 20MHz of bandwidth by using a 12" twisted pair-wire terminated with a 0.1uf &amp; 47uf parallel capacitor.</li> <li>Tolerance: includes set up tolerance, line regulation and load regulation.</li> <li>The power supply is considered a component which will be installed into a final equipment. The final equipment must be re-confirmed that it still meets EMC directives.</li> <li>Installation clearances: 40mm on top, 20mm on the bottom, 5mm on the left and right side are recommended when loaded permanently with full power. Incase the adjacent device is a heat source, 15mm clearance is recommended.</li> <li>Derating may be needed under low input voltage. Please check the derating curve for more detail.</li> <li>The ambient temperature derating of 3.5℃ /1000m with fanless models and of 5℃ /1000m with fan models for operating altitude higher than 2000m(6500ft)</li> </ol>		

#### DIMENSIONS

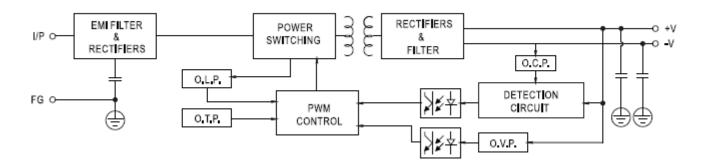
2



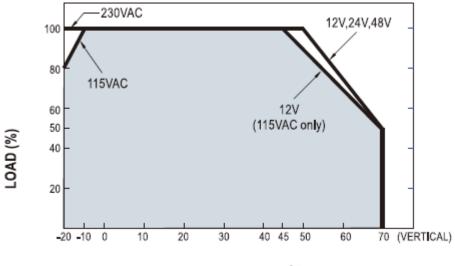
v1.0 / Sep., 2020

#### **BLOCK DIAGRAM**

fosc: 70KHz

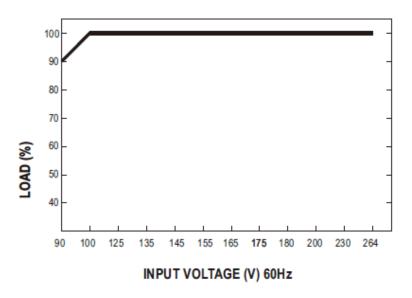


#### **OUTPUT DERATING**



AMBIENT TEMPERATURE (°C)

#### **OUTPUT DERATING v.s. INPUT VOLTAGE**



### **ORDERING INFORMATION**

Available Model	Model Name	Description
	NDR-120-12	120W DIN-Rail 12VDC/10A (voltage adjustable 12~14VDC) Power Supply with universal 100 to 240VAC input, -20~70° C
	NDR-120-24	120W DIN-Rail 24VDC/5A (voltage adjustable 24~28VDC) Power Supply with universal 100 to 240VAC input, -20~70° C
	NDR-120-48	120W DIN-Rail 48VDC/2.5A (voltage adjustable 48~55VDC) Power Supply with universal 100 to 240VAC input, -20~70° C